The Daily Double

I hear all the time, "you can't make money betting the ponies". Well, what if I tell you that you can, and it's actually not as difficult as you might think. First of all, look at it as an investment and you have goals on how much you would like to profit each day, week, month, or year.

First, establish how much you can afford to invest (stop thinking of it as "betting"). **Never** invest more than you can afford to lose. Yes, we will have our up and downs but don't freak out. Be disciplined.

There are many types of investments when it come to the ponies. You have:

- Win, Place, Show
- Exacta
- Quinellas
- Trifecta
- Superfecta
- Super High Five
- Daily Doubles
- Pick 3, Pick 4, Pick 5, Pick 6, and Pick\Place all.

Don't let this list of terms intimidate you! They are easy to become familiar with and we will cover them all in due time.

We all have our strengths and favorite investments. We're going to try and teach you how to make a profit.

Today's lesson, The Daily Double.

The reason I start with the Daily Double is that before you make your investment, you can actually project how large of a profit you will make based off a **probability table** that is provided by all tracks and online sites.

I provide samples and trends that you should always be on the lookout for. In our example we are looking at Aqueduct for Sunday February 27, 2022. It was a great investment day. That week, the Early category was on fire for all sprint races and route races were Early, Class, Best 2, and best jockeys.

As in earlier presentations, we want to find our winner in the top 3 in any one or more categories then invest for big profits.

		3 SCHOOL OF THOUG	1.2	56		110.				30	7		
		4 THATSJUSTLOVELY	12	0	0		0 0					0	
		5 DON'T BE CHEEKY			.0		.0		0	.0		0	
	6	6 ANCHOR LADY	20	73	9.4	81.8	8 55		0	Ö	- 1	.3	
0227 Ra LYSIS	ce	qurace12-27			50%								
PP	P		Raw Data	Lenth	PP	₽#	Name	Adjust	Leng	PP	₽₩	Name	Powe
_		1 WICKED HAP	97.3	.0	3		3 SCHOOL OF	101		1		1 WICKED HAP	11
		3 SCHOOL OF	95.5	1.8	1		WICKED HAP	98.8		3		3 SCHOOL OF	- 11
		2 MADAME ROS	91.5	4	2		2 MADAME ROS	92.5		2		2 MADAME ROS	- 5
		6 ANCHOR LAD	80	11.5	6		6 ANCHOR LAD	80	12.5	6		6 ANCHOR LAD	
		4 THATSJUSTLOVELY	0.	0	4		4 THATSJUSTLOVELY	- 0	0	4		4 THATSJUSTLOVELY	
		5 DON'T BE CHEEKY	.0		5		DON'T BE CHEEKY	.0	0			5 BON'T BE CHEEKY	
PP	P		Class	Diff	PP	P#	Name	Spd3 Avg.	Lenth	PP	D#	Name	Spd2 A
		1 WICKED HAP	31.6	0	1		1 WICKED HAP	72.3		1		1 WICKED HAP	
		3 SCHOOL OF	27.7	3.9	3		3 SCHOOL OF	70.7		3		3 SCHOOL OF	
		2 MADAME ROS	15.7	12	2		MADAME ROS	43				6 ANCHOR LAD	
		6 ANCHOR LAD	9.4	6.3	6		6 ANCHOR LAD	34	9	2		2 MADAME ROS	-
		4 THATSJUSTLOVELY	0.	0	4		THATSJUSTLOVELY		0	4		4 THATSJUSTLOVELY	
		5 DON'T BE CHEEKY	0	0			DON'T BE CHEEKY	0	10			5 DON'T BE CHEEKY	
E ANALY													
PP	P		Combine	Lgs	pp	P#	Name	Early	Lgs	PP	D#	Name	Late
		3 SCHOOL OF	54.77	0	1		1 WICKED HAP	57.03	0	1		1 WICKED HAP	
		1 WICKED HAP	53,28	9.9	2		2 MADAME ROS	56,93		3		3 SCHOOL OF	53
- 3		2 MADAME ROS	52.21	7.1	3		3 SCHOOL OF	56.54				2 MADAME ROS	52
		6 ANCHOR LAD	48.26	26.3	6		6 ANCHOR LAD	53.87	17.8	6		6 ANCHOR LAD	-51
		4 THATSJUSTLOVELY	0.	0	- 4		THATSJUSTLOVELY	- 0	D	4		4 THATSJUSTLOVELY	
		5 DON'T BE CHEEKY	0	0	5		5 DON'T BE CHEEKY	0	10			5 DON'T BE CHEEKY	
PP	P		Avg.	Lgs	PP	P#	Name	Early Avg.		PP	₽#	Namo	Late A
		1 WICKED HAP	55.87	0	3	- 2	3 SCHOOL OF	55.66		3		3 SCHOOL OF	54
		3 SCHOOL OF	55.08	5.3		- 2	1 WICKED HAP	55.09				1 WICKED HAP	54
	2	2 MADAME ROS	54.62	3,1	2	- 3	2 MADAME ROS	54.57		2		2 MADAME ROS	53
	6	6 ANCHOR LAD	52.77	12.3	6	- 8	6 ANCHOR LAD	51.01	23,7	6		6 ANCHOR LAD	50
		4 THATSJUSTLOVELY	0	0			4 THATSJUSTLOVELY		0			4 THATSJUSTLOVELY	
		5 DON'T BE CHEEKY					DON'T BE CHEEKY					5 DON'T BE CHEEKY	

Analysis: Race 1

This is a 7-furlong Maiden race. This is a very tricky distance for any type of race at any track. On this day I had a bankroll of \$100. my goal for the day was a profit of \$600.00. I went with Early category. Not to go crazy because this was a Maiden race, and Maidens are more unpredictable, I went light. The 1, 2, and 3 were the top numbers for this race. I then looked at the next race. It was another 7-furlong race and it was another maiden race. This told me go light or skip. I said let's go with the 6, 2, 5. To ____ determine what kind of profit I was going for, I looked at the Probable. Race 1 is the vertical column to the left and Race 2 is the horizontal at the top.

Commented [ph1]: Hyperlink to each as you write them

Commented [ph2]: Link to glossary or mouseover definitions?

Commented [WJ3R2]: Yeah, we could add the definition to each with a mouseover

Commented [ph4]: Races early on the schedule?

Commented [WJ5R4]: The category listed as EARLY on the sheet, was picking all of the winners in the top 3 all week. no matter the oods.

Commented [ph6]: Define these terms?

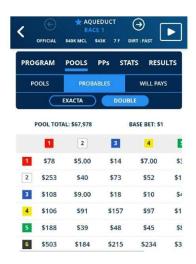
Commented [ph7]: What categories? Where do I find them and their rankings?

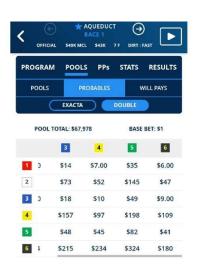
Commented [WJ8R7]: The sheet has like 20+ categories to review and find which is picking the most winners in the top 3, sometimes there will be more than one category that is picking those winners.

Commented [ph9]: Based on what?

Commented [WJ10R9]: Good catch, I accidently left that screenshot, I will go back and add it.







Commented [ph11]: I need more info on how to read this

Commented [WJ12R11]: These were screenshots off my phone at the time of wagers. They would not fit into one screenshot. The numbers on the left are race one horse, the numbers at the top are the horses for race 2. So on the excel it shows the numbers we picked for both races and what they will pay if that combination were to come in for races one and two.

Commented [ph13]: Crop all images to remove screen artifacts

So I made a quick chart to figure out what I would need to do to make my profit: _ _

Commented [ph14]: Label your columns

Commented [WJ15R14]: It shows race 1 in red and race 2 at the top in black blow is the will pay

4	Α	В	C	D	Е	F	G	H	1	J
1			race 2					\rightarrow		
2				2		5		6		
3	race1									
4		1		\$5		\$35		\$6		
5										
6		2		\$40		\$145		\$47		
7										
8	V	3		\$184		\$49		\$9		
9										
10										
()	Sheet1 (-	2				1 4		Zoom	level. Click to open th	ne Zoom dialog

So I make my map as to what to wager on each horse to make a profit. Race 1 we have 1,2,3 and Race 2 we have 2,5,6.

Commented [ph16]: Explain how to read this

Commented [ph17]: Explain what font colors indicate

1	Α	В	C	D	Е	F	G	H	Ĭ I	J
1			race 2					\longrightarrow		
2				2		5		6		
3	race1									
4		1		\$5	bet \$10	\$35	bet \$2	\$6	bet \$10	
5										
6		2		\$40	bet \$2	\$145	bet \$2	\$47	bet \$2	
7										
8	V	3		\$184	bet \$2	\$49	bet \$2	\$9	bet \$10	
9										
10										
()	Sheet1 (+)			-	1 4	l			

So with this graph, the Daily Double would return \$50 off \$40 worth of investments, but I have like the 3,4 Daily Double would pay

Now, in order for us to make a huge profit, we must put more on the small payouts and less on the bigger payouts. But always make sure that you make a profit, and not put \$5 Daily Double 1,2,3 with 2,5,6. You would spend \$45, but if the 1,2 daily double came in you would have a return of \$25 for a \$45 investment. You return is -\$20 - not the goal of the day.

hibreds, LLC (NY); 2, Joe Fafone (NY); 5, Louis P. I Ahearn (NY) Handari

The Daily Double came in 1, 6 and paid \$6.60 making my return \$66.00. making me a \$26 profit. Not bad, but went light early.

In most cases I won't start another double unless I have a strong horse or two to key. In this case the 6 was very strong in all $categories. \ Whenever there is a strong horse (no matter the odds) look at increasing your profits. In this case I loved the 6 so I did not be a strong horse (no matter the odds) look at increasing your profits. In this case I loved the 6 so I did not be a strong horse (no matter the odds) look at increasing your profits. In this case I loved the 6 so I did not be a strong horse (no matter the odds) look at increasing your profits. In this case I loved the 6 so I did not be a strong horse (no matter the odds) look at increasing your profits. In this case I loved the 6 so I did not be a strong horse (no matter the odds) look at increasing your profits. In this case I loved the 6 so I did not be a strong horse (no matter the odds) look at increasing your profits. In this case I loved the 6 so I did not be a strong horse (no matter the odds) look at increasing your profits. In this case I loved the 6 so I did not be a strong horse (no matter the odds) look at increasing your profits (no matter the odds) look at increasing y$ a \$10.00 Daily Double 6 with the 2,3 and \$5 Daily Double 6 with the 5 in Race 3. For a \$25 investment.

We got the 2,3,5 from the early category in the next race:

Commented [ph18]: Was ther 2nd option less likely but more rewarding? We are always noping more rewarding? for the bigger hit
Commented [ph19]: Why not? you want

to make a profit, not bet and lose off a winning ticket

Commented [ph20]: What does key mean?

whenever you have a big separation between horses that it looks like this is the only horse that should win

PP	ngs	Name	M/L Odds	Day L	Class	Power	Best2	Best3	Best4	Best5	Final Speed	1	
		SOMENODY	M/ L Outus	94 A4		122.4		18 77		pesco	93 87	-	
		NAPPY FARM	1.6	72		127.3		94 94			77 78		
	2 2	HARTSTOCRATIC	2.5	73		124.8		52			88 88		
_	2 2	MR PHIL	4,5	12		126.2		76 85			90 87		
		FREE ENTERPRISE	3,5	95	41.8			94 92			91 84		
		6 BELLE TAPISSERI	10	17		129,7		72			95 97		
		qurace32-27 3 6.0F DIRT Claiming	g 32000										
PP	P#	Name	Raw Data	Lenth	PP	2#	Name	Adjust	Leng	pp	2#	Name	Power
	2 2	HAPPY FARM	110	0	2	2	HAPPY FARM	113	0	20000	6 6	SELLE TAPI	129
	3 3	ARISTOCRAT	109	1		5	FREE ENTER	111.8	1.2		2 2	HAPPY FARM	12
	5 5	FREE ENTER	108.8	0.2	9	- 3	ARISTOCRAT	110.5	1.3		4 4	MR PHIL	126
	6 6	6 BELLE TAPI	106.5	2,3	6	6	BELLE TAPI	106.5	4		5 5	FREE ENTER	
	4 4	MR PHIL	96.5	10	4	4	MR PHIL	102	4.5		3 3	ARISTOCRAT	124
	1 1	SOMEBODY	94.8	1.7	1		SOMEBODY	101.3	0.7		1 1	SOMEBODY	122
PP	P#	Name	Class	Diff	pp	P#	Name	Spd3 Avg.	Lenth	pp	2#	Name	Spd2 Av
	2 2	HAPPY FARM	64.1	0	5	5	FREE ENTER	90	-0		5 5	FREE ENTER	
- 7	6 6	6 BELLE TAPI	41.9	22.2	2	2	HAPPY FARM	88,7	1.3		6 6	BELLE TAPI	
	5 5	FREE ENTER	41.8	0.1	6	6	BELLE TAPI	83.3	5.4		3 3	ARISTOCRAT	88
	4 4	MR PHIL	40.6	1.2	4	- 4	MR PHIL	82.7	0.6		2 2	HAPPY FARM	
		SOMEBODY	38.8	1.8		3	ARISTOCRAT	76.3	6.4		4 4	MR PRIL	81
		BARISTOCRAT	35	3.8	1		SOMEBODY	7.4				SCMEBODY	72
E ANALY											-1	10,000,000	
PP	P#		Combine	Lgs	PP	P#	Name	Early	Lgs	PP	2#	Name	Late
		3 ARISTOCRAT	55.48		/2		HAPPY FARM	57.92	-0			HAPPY FARM	55.
		6 BELLE TAPI	55.3	1.2	3		ARISTOCRAT	57.79	0.9			FREE ENTER	55.
		2 HAPPY FARM	55.29	0,1	_		FREE ENTER	57.71				ARISTOCRAT	55.
		5 FREE ENTER	54.26	6.9	- 4		MR PHIL	59.0		- C-		BELLE TAPI	55.
		1 SOMEBODY	54.2	0.4	6		BELLE TAPI	56.79				MR PHIL	54.
		4 MR PHIL	53,58	4.1	1		SOMEBODY	56.13				SCMEBODY	53.
- 0	PE		Avg.	Lgs	PP	2#	Name	Early Avg.	Lgs	PP	₽#	Name	Late Av
pp		HAPPY FARM	56.7	0			ARISTOCRAT	56.64				ARISTOCRAT	55.
PP					- 2	2	HAPPY FARM	56,36	1.9		6 6	BELLE TAPI	55.
PP	5 5	FREE ENTER	56.51	1.3									
99	5 5	FREE ENTER ARISTOCRAT	56.44	0.5	.6	- 6	BELLE TAPI	56.04			2 2	HAPPY FARM	
PP	5 5 3 3	5 FREE ENTER 3 ARISTOCRAT 6 BELLE TAPI	56.44 55.92	0.5		6	FREE ENTER	55.98	0.4		5 5	FREE ENTER	55. 54.
PP	5 5 3 3	FREE ENTER ARISTOCRAT	56.44	0.5	.6	6			0.4		5 5		



4	В	С	D	Ε	F	G	Н	ì	J	K
1										
2					Race 3				\longrightarrow	
3					2		3		5	
4			Race 2							
5			6		\$8	\$10.00	\$9.00	\$10.00	\$22.00	\$5.00
6										
7										
8										
9										
10										
11										
	Sheet1	⊕				1 [4	2000		Þ



As you can see, the 3 horse won. Returning \$9.80 on the \$1.00 investment. Total investment \$25 return \$98.00 that is a \$73.00 profit. So far off the first two races we have invested a total of \$70 and have a return of \$124.00 profit!! This was the perfect start to any day. This day kept getting better because Race 3 was our next investment.

We kept the 2,3,5 and put it with the 3,1,6,7 in the next race. It looked tight and another maiden race.

YSIS	P#	Name	Raw Data	Lenth	pp	P#	Name	Adjust	Leng	PP	P#	Namo	Power
	4 4	EL VEINTIC	89	0	(5.50)	7 7	SILVERMILL	91.5	0	0.0000	1	1 INFEASIBLE	113.7
		EDDIE THE	88	1			INFEASIBLE	91.3	0.2		6	6 EDDIE THE	110.9
	1 1	INFEASIBLE	87.3	0.7		3	REGAL EMPI	91.2	0.1		5	5 WICKOSITY	107.2
	5 5	WICKOSITY	86.7	0.6		4 4	EL VEINTIC	89.5	1.7		2	2 LUCKY MUCH	106.6
	3 3	REGAL EMPI	86.2	0.5		6 1	EDDIE THE	89.5	0		3	3 REGAL EMPI	104.4
	7 7	SILVERMILL	86	0.2		5	WICKOSITY	87.2	2.3		4	4 EL VEINTIC	103
- 3	2 2	LUCKY MUCH	78.5	7.5		2 1	LUCKY MUCH	7.8	9.2		7	7 SILVERMILL	102.8
PP	P#	Name	Class	Diff	pp	P#	Name	Spd3 Avq.	Lenth	PP	P#	Namo	Spd2 Avg.
-	6 6	EDDIE THE	17.5	0		6	EDDIE THE	66.3	. 0		6	6 EDDIE THE	64.5
- 3	5 5	WICKOSITY	17.3	0.2		3	REGAL EMPI	63.3	3		1	1 INFEASIBLE	63
- 8	2 2	LUCKY MUCH	15.1	2,2		1 0	INFEASIBLE	63	0.3		3	3 REGAL EMPI	63
- 1	3 3	REGAL EMPI	13.9	1.2		5 !	WICKOSITY	63	0		5	5 WICKOSITY	63
	4 4	EL VEINTIC	11.3	2.6		2 2	LUCKY MUCH	60	- 3		2	2 LUCKY MUCH	60
	1 1	INFEASIBLE	8.3	3			SILVEPMILL	59.7	0.3		7	7 SILVERMILL	55.5
0	7 7	SILVERMILL	5.7	2.6		4	EL VEINTIC	56	3.7		4	4 EL VEINTIC	53.5
ANALY					(7.5					- 8	
PP	2#	Name	Combine	Lgs	pp	2#	Name	Early	Lgs	PP	2#	Name	Late
		REGAL EMPI	51.65	0		3	REGAL EMPI	53.78	0		7	7 SILVERMILL	52.84
- 3		WICKOSITY	50.91	4.9		1	INFEASIBLE	53.76	0.1		4	4 EL VEINTIC	51.12
		EL VEINTIC	50.63	1.9		6	EDDIE THE	53.5	1.7		3	3 REGAL EMPI	51.08
		EDDIE THE	50.57	0.4	3	7	SILVERMILL	53.2	2		6	6 EDDIE THE	50.98
i		SILVERMILL	50.46	0.7		4	EL VEINTIC	52.75	. 3		5	5 WICKOSITY	50.93
		INFEASIBLE	50.31	1		5 1	WICKOSITY	52.5	1.7		1	1 INFEASIBLE	50.81
- 6	2 2	LUCKY MUCH	49.29	6.8		2 3	LUCKY MUCH	52.42	0.5		2	2 LUCKY MUCH	49.69
PP	₽₩	Name	Avg.	Lgs	PP	P#	Name	Early Avg.	Lgs	PP	P	Name	Late Avg.
		SILVERMILL	52.79	0			REGAL EMPI	52.57	. 0		7	7 SILVERMILL	51.65
		REGAL EMPI	52.29	3.3		6	EDDIE THE	52.04	3.5		3	3 REGAL EMPI	51.36
		INFEASIBLE	51.94	2,3		1 :	INFEASIBLE	52,03	0.1		5	5 WICKOSITY	50.92
- 3		EL VEINTIC	51.94	0		5	WICKOSITY	51.71	2.1		4	4 EL VEINTIC	50.87
	5 5	WICKOSITY	51.71	1.5		4	EL VEINTIC	51.69	0.1		6	6 EDDIE THE	50.46
	6 6	EDDIE THE	51.62	0.6		7	SILVERMILL	51,67	0.1		31	1 INFEASIBLE	50.37
												2 LUCKY MUCH	

Commented [ph21]: Why?

Commented [WJ22R21]: The difference in points off to the right made it a tighter race, and maiden races anything can happen.



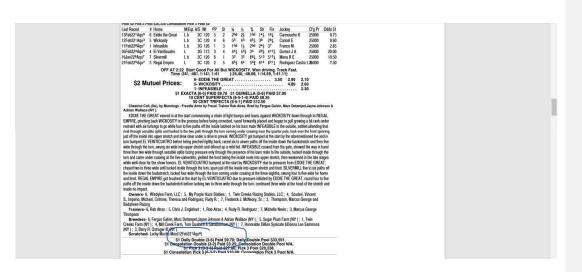


So, after our first two investments we have \$96 to invest into Race 3 and this is what I ended up investing:

1	D	Ε	F	G	Н	I	J	K	L	М
1										
2			Race 4						\longrightarrow	
3			1		3		6		7	
4	Race 3									
5	2		\$10	bet \$12	\$29.00	bet \$5	\$9.00	bet \$13	\$71	bet \$2
6										
7	3		\$11	bet \$12	\$24	bet \$6	\$10	bet \$12	\$70	bet \$2
8										
9	V 5		\$22	bet \$6	\$48	bet \$3	\$20	bet \$6	\$111	bet \$2
10										
11										

I trusted the numbers and even added an extra to be safe (sometimes I will add up to 6 numbers when there too many unknown factors or skip). I invested \$81.

This did have a nice return.



The double returned \$126.10 making a profit of \$45.10

More Info

The remainder of this presentation will demonstrate how to make your investment and how to ensure that you make a profit 😊



Race 4 to Race 5 investment:1,3,6 with 7,6,2, yes I dropped the 7 here. Whenever it comes to race 8 furlongs or longer and I have a horse who has been off for more than 30 days (especially maidens) I tend to drop them as a winner unless they have a very high percentage jockey on them.

black numbers are the horses that we have picked. red numbers are the possible will pays for any of the combinations. example horse 3 wins race 3 and horse 7 wins race 4, a dollar bet would pay \$70. the numbers in green are what we plan to invest in the race with a certain combination. so with the 3\7 double we would invest \$2.00 but a 3\6 double we would invest \$12 on that combination.

PP	Pi	Name	M/L Odds	Day L	Class	Power	Best2	Best3	Best4	Best5	Final Speed	ĺ	
	1 1	INFEASIBLE	2	16	8.3	113.7	67	-0	0		59		
	2 2	LUCKY MUCHO MAN	8	15	15.3	106.6	0		0		60		
	3 3	REGAL EMPIRE	4	6	13.9	104.4	64	64	72	6	62	1	
	4 4	EL VEINTICUATRO	8	22	11.3	103	59	61	64	7	48	1	
	5 5	WICKOSITY	5	15	17.	107.2	54	: 63	54	5	72	1	
	6	SCOIR THE GREAT	3	CK.	17.1	110.9	66	70	67	6	63		
	7 3	SILVERMILL	8	42	5.1	102.8	61	68	0		50		
227 R LYSIS	Pi	Name	Raw Data	Lenth	PP	₽#	Name	Adjust	Leng	PP	₽₩	Name	Power
	4 4	EL VEINTIC	89	0	15	7 7	SILVERMILL	91.5	0		1	INFEASIBLE	113
	6	6 EDDIE THE	88	1		1	INFEASIBLE	91.3	0.2		6	EDDIE THE	110
	1 1	INFEASIBLE	87.3	0.7		3	REGAL EMPI	91.2	0.1		5	WICKOSITY	107
		MICKOSITY	86.7	0.6		4	EL VEINTIC	89.5	1.7			LUCKY MUCH	106
	3 3	REGAL EMPI	86.2	0.5	9	5 6	EDDIE THE	89.5	0		3	REGAL EMPI	104
	7 1	SILVERMILL	86	0.2		5 5	WICKOSITY	87.2	2.3		4	EL VEINTIC	3
		2 LUCKY MUCH	78.5	7.5		2	TUCKY MUCH	78	9.2		7 7	SILVERMILL	102
PP	Pi	Nane	Class	Diff	PP	P#	Name	Spd3 Avg.	Lenth	PP	₽₩	Name	
PP	6 P	Name 6 ECDIE THE	Class 17.5	Diff		P# 6		66.3	0	PP		Name EDDIE THE	- 6
PP	6 6 5 5	Name BEDIE THE WICKOSITY	Class 17.5 17.3	Diff 0 0.2		P# 6	Name EDDIE THE REGAL EMPI	66.3 63.3	0	PP	6	EDDIE THE INFEASIBLE	64
PP	6 5 5 5 2 2	Mane EDDIE THE MICROSITY LUCKY MUCH	17.5 17.3 15.1	0 0.2 2.2		P# 6	Name EDDIE THE REGAL EMPI INFEASIBLE	66.3 63.3	0.3	PP	6 1 1 3 3	EDDIE THE INFEASIBLE REGAL EMPI	64
PP	6 5 5 5 2 2 2 3 3	MODE BODIE THE MICROSITY LUCKY MUCH REGAL EMPI	17.5 17.3 15.1 13.9	Diff 0 0.2 2.2 1.2		P# 6	Name EDDIE THE REGAL EMPI INFEASIBLE WICKOSITY	66.3 63.3 63	0.3	PP	6 1 1 3 3 5 5	EDDIE THE INFEASIBLE REGAL EMPI WICKOSITY	64
PP	6 5 2 2 2 3 3 4 4	Name EDDIE THE MICKOSITY LUCKY MUCH REGAL EMPI LUCKY VEINTIC	17.5 17.3 15.1 13.9 11.3	0 0.2 2.2 1.2 2.6		P# 6 6 3 3 1 1 5 5 2	Name EDDIS THE REGAL EMPI INFEASIBLE WICKOSITY LUCKY MUCH	66.3 63.3 63 63	0 3 0.3 0	PP	6 1 3 3 5 5	EDDIE THE INFEASIBLE REGAL EMPI WICKOSITY LUCKY MUCH	64
PP	6 5 3 2 2 2 2 3 4 4 4 4 1 1 1	Nome EDDIE THE MICKOSITY LUCKY MUCH REGAL EMPI EL VEINTIC INFEASIBLE	17.5 17.3 15.1 13.9 11.3 8.3	0 0.2 2.2 1.2 1.2 2.6 3		P# 6 6 3 3 1 1 5 5 2 2 2 7 7	Name EDDIE THE REGAL EMPI INFEASIBLE WICKOSITY LUCKY MUCH SILVERMILL	66.3 63.3 63 63 63 60 59.7	0 3 0,3 0 3 0,3	PP	5 6 L 1 3 3 5 5 2 2	EDDIE THE INFERSIBLE REGAL EMPI WICKOSITY LUCKY MUCH SILVERMILL	55
	9 6 6 6 5 1 2 1 3 4 4 4 4 1 7 7	Name BEODIE THE BINICROSITY LUCKY MUCH REGAL EMPI LUCKY MICH INFEASIBLE SILVERMILL	17.5 17.3 15.1 13.9 11.3	0 0.2 2.2 1.2 2.6		P# 6 6 3 3 1 1 5 5 2 2 2 7 7	Name EDDIS THE REGAL EMPI INFEASIBLE WICKOSITY LUCKY MUCH	66.3 63.3 63 63	0 3 0,3 0 3 0,3	PP	5 6 L 1 3 3 5 5 2 2	EDDIE THE INFEASIBLE REGAL EMPI WICKOSITY LUCKY MUCH	55
E ANAL	9 6 5 3 2 2 3 3 4 4 4 4 4 4 4 4 4 4 4 4 4 4 4	Name BEODI THE WICKOSITY LUCKY MUCH REGAL EMPI BEGAL EMPI INFEASIBLE 7 SILVERMILL	Class 17.5 17.3 15.1 13.9 11.3 8.3 5.7	0.2 0.2 2.2 1.2 2.6 3 2.6		P# 6 6 3 3 1 1 1 5 5 2 2 7 7 7	Name EDDIE THE REGAL EMPI INFERSIBLE WICKOSITY LUCKY MUCR SILVERMILL SILVERMILL	66.3 63.3 63.3 63 63 69 59.7	0 3 0.3 0 3 0,3 3,7		6 6 1 1 3 3 3 5 5 2 2 7 7 7 4	EDDIE THE INFEASIBLE REGAL EMPI WICKOSITY LUCKY MUCH SILVERMILL EL VEINTIC	5pd2 Av 64
	9 6 5 3 2 2 2 3 3 4 4 4 4 4 4 4 4 4 4 4 4 4 4	Mane BEDDIE THE SHICKOSITY LUCKY MUCH REL VEHINIC INFEASIBLE Name	Class 17.5 17.3 15.1 13.9 11.3 8.3 5.7 Combine	Diff 0 0.2 2.2 2.2 1.2 2.6 3 2.6 Lge	pp	P# 6 6 6 8 8 8 8 8 8 8 8 8 8 8 8 8 8 8 8	Name EDDIE THE REGAL EMPI INFEASIBLE WICKOSITY LUCKY MUCR SILVERMILL EL VEINTIC Name	66.3 63.3 63 63 60 59.7 56	0 3 0.3 0 3 0.3 3.7	PP	6 6 1 1 3 3 3 5 5 2 2 7 7 7 4 4 P#	EDDIE THE INFEASIBLE REGAL EMPI WICKOSITY LUCKY MUCH SILVERMILL EL VEINTIC Name	55 53
E ANAL	9 6 5 1 2 2 3 4 4 4 4 4 4 4 4 4 4 4 4 4 4 4 4 4	Mane MODE THE	Class 17.5 17.3 15.1 13.9 11.3 8.3 5.7 Combine 51.65	Diff 0 0 0.2 2.2 2.2 1.2 2.6 3 2.6 Lgs 0	рр	P# 6 6 6 8 8 8 8 8 8 8 8 8 8 8 8 8 8 8 8	Name EDDIE THE REGAL EMPI INFERSIBLE WICKOSITY LUCKY MUCH SILVERMILL EL VEINTIC Name REGAL EMPI	66.3 63.3 63 63 60 59.7 56 Early	0 3 0.3 0 3 0.3 3.7		6 1 1 1 3 3 3 5 5 5 2 2 7 7 7 1 4 4 P#	EDDIE THE INFEASIBLE REGAL EMPT WICKOSITY LUCKY MUCH SILVERMILL EL VEINTIC Name SILVERMILL	55 53 Late 52.
E ANAL	P 6 9 9 9 9 9 9 9 9 9 9 9 9 9 9 9 9 9 9	Name BEOIE THE BUCKY MUCH REGAL EMPI EL VERNICE I INFRASELE SILVERWILL NAME REGAL EMPI MICKOSTY	Class 17.5 17.3 15.1 13.9 11.3 8.3 5.7 Combine 51.65 50.91	Diff 0 0.2 2.2 2.2 2.2 2.6 3 3 2.6 Lgs 0 4.9	рр	P# 6 6 6 8 3 1 1 1 5 5 7 7 7 7 1 4 4 1 1 1 1 1 1 1 1 1 1 1 1 1	Name EDDIE THE REGAL EMPI INFEASIBLE WICKOSITY LUCKY MUCH SILVERMILL EL VEINTIC Name REGAL EMPI INFEASIBLE	66.3 63.3 63 63 63 69 59.7 56 Early 53.78	0 3 0 3 0 3 0 3 3 7 Lgs 0 0 1 1		6 6 1 1 3 3 5 5 5 7 7 7 7 4 4 4	EDDIE THE INFEASIBLE REGAL EMPI WICKOSITY LUCKY MUCH SILVERNILL EL VEINTIC SILVERNILL EL VEINTIC	55 53 Late 52,
E ANAL	9 1 2 2 2 3 3 4 4 4 4 4 4 4 4 4 4 4 4 4 4 4	Name ROCIE THE	17.5 17.3 15.1 13.9 11.3 8.3 5.7 Combine 51.65 50.91	Diff 0 0 0.2 2.2 2.2 2.2 2.2 2.6 3 2.6 Lgs 0 4.9 1.9	pp	P# 3 3 3 1 1 1 1 5 6 6 6 6 6 6 6 6 6 6 6 6 6 6 6	Name TODIE THE REGAL EMPI INFERSIBLE WICKOSITY LUCKY MUCH SILVERMILL EL VERMILL Name REGAL EMPI INFERSIBLE EDDIE THE	66.3 63.3 63.3 63.6 69.7 59.7 56. Early 53.78 53.78	0 3 0.3 0 3 0.3 3.7 Lgs 0 0.1 1.7		6 6 1 1 1 1 1 1 1 1 1 1 1 1 1 1 1 1 1 1	EDDIE THE INFEASIBLE REGAL EMPI WICKOSITY LUCKY MUCH SILVERNILL EL VEINTIC Name SILVERNILL EL VEINTIC REGAL EMPI	555 53 Late 52. 51. 51.
E ANAL	9 6 6 6 6 6 6 6 6 6 6 6 6 6 6 6 6 6 6 6	Name BEOIE THE BUCKY MUCH REGAL EMPI EL VERNICE I INFRASELE SILVERWILL NAME REGAL EMPI MICKOSTY	Class 17.5 17.3 15.1 13.9 11.3 8.3 5.7 Combine 51.65 50.91	Diff 0 0.2 2.2 2.2 2.2 2.6 3 3 2.6 Lgs 0 4.9	рр	P# 6 6 8 3 1 1 1 1 5 5 5 5 2 2 2 7 7 7 7 7 7 7 7 7 7 7 7 7	Name EDDIE THE REGAL EMPI INFEASIBLE WICKOSITY LUCKY MUCH SILVERMILL EL VEINTIC Name REGAL EMPI INFEASIBLE	66.3 63.3 63 63 63 69 59.7 56 Early 53.78	0 3 0.3 0 3 0.3 3.7 Lgs 0 0.1 1.7		6 6 1 1 1 1 1 1 1 1 1 1 1 1 1 1 1 1 1 1	EDDIE THE INFEASIBLE REGAL EMPI WICKOSITY LUCKY MUCH SILVERNILL EL VEINTIC SILVERNILL EL VEINTIC	55 53 Late 52.

PP	P# Name	M/L Odds	Day L	Class	Power	Best2	Best3	Best4	Best5	Final Speed		
	1 1 VIOLENT POINT	8	17	41.8	121,8		91 72	72		85 78		
	2 2 AWESOME INDRA	4	42	37.1	123,8		86 84	73		69 83		
	3 3 BABY BOSS	6	222	27.2	115.5	İ	75 78	83		75 64	1	
	4 4 GREATEST LOVE	3.5	14	44.4	120.8		86 81	83		87 70	1	
	5 5 MISS PEPPINA	12	49	37.4	119.2		80 70	86		83 7.	1	
	6 6 SPUN D'ETAT	5	23	39.1	116.7		73 94	85		79 4	1	
	7 7 SARATOGA BEAUTY	1.8	31	43.2	127.3		67 95	81		78 90	1	
	: aqurace52-27 ace 5 6.0F DIRT Claimi	ng 20000	Lenth	pp	D#	Name	Adjust	Leng	PP	D#	Namo	Powe
	7 7 SARATOGA B	113	0	7		SARATOGA B	114.5	0	2000		SARATOGA B	12
	6 6 SPUN D'ETA	107.5	5,5	6		SPUN D'ETA	110	4.5			AWESOME IN	10
	2 2 AWESOME IN	105.8	1.7	2		AWESOME IN	106.8	3.2			VIOLENT PO	12
	1 1 VIOLENT PO	104.5	1.3	4		GREATEST L	106.5				GREATEST L	12
	5 S MTSS PEPPT	101.5	3.5	- 4		VIOLENT PO	104.5	0.3			MISS PEPPI	11
	4 4 GREATEST L	100	1			MISS PEPPI	102				SPUN D'ETA	11
	3 3 BABY BOSS	99.2	0.8	3		BABY BOSS	101.3	0.7			BABY BOSS	11
PP	pë Nane	Class	Diff	pp	P#	Name	Spd3 Avg.	Lenth	pp	P#	Name	Spd2 A
	4 4 GREATEST L	44.4	0	2		AWESOME IN	85	0			AWESOME IN	8
	7 7 SARATOGA B	43.2	1.2	7		SARATOGA B	84	- 1			VIOLENT PO	8
	1 1 VIOLENT PO	41.8	1.4	1		VIOLENT PO	80.3				SARATOGA B	7
	6 6 SPUN D'STA	39.1	2.7	4		GREATEST L	79				GREATEST L	
	5 5 MISS PEPPI	37.4	1.7			MISS PEPPI	74.3				MISS PEPPI	7
	2 2 AWESOME IN	37.1	0,3	3		BABY BOSS	72.3				BABY BOSS	6
	3 3 BABY BOSS	27.2	9.9	.6		SPUN D'ETA	71.3				SPUN D'ETA	
E ANAL		5351	7.77				1				10000	
PP	P# Name	Combine	Lqs	PP (P#	Name	Early	Lqs	PP	P#	Name	Late
	7 7 SARATOGA B	56.78	0	7	7	SARATOGA B	58.16	0	1	7	SARATOGA B	55
	2 2 AWESOME IN	55.79	6,6	6		SPUN D'ETA	57.66	3.3	7		SPUN D'ETA	54
	1 1 VIOLENT PO	55.09	4.7	2		AWESOME IN	57,46	1,3	1		AWESOME IN	54
	4 4 GREATEST L	54,55	3.6	1		VIOLENT PO	57.28				VIOLENT PO	54
	3 3 BABY BOSS	53.96	3.9	3		BABY BOSS	57.11				GREATEST L	54
	6 6 SPUN D'ETA	53.96	0	ă ă		GREATEST L	56.8				MISS PEPPI	54
	5 5 MISS PEPPI	52.97	6.6			MISS PEPPI	55.94				BABY BOSS	53
PP	p# Name	Avg.	Lqs	pp	P#	Name	Early Avg.	Lqs	pp	p#	Name	Late A
	7 7 SARATOGA B	56,66	0	7		SARATOGA B	57,09				SARATOGA B	56
	6 6 SPUN D'ETA	56,31	2,3	2		AWESOME IN	56,63	3,1			AWESOME IN	55.





This could be a wager to skip, but the numbers were so hot and still going that I played the double:

1	D	Е	F	G	Н	I	J	K	L	М
2			Race 5				\longrightarrow			
3			2		6		7			
4	Race 4									
5	1		\$15	bet \$7	\$34.00	bet \$4	\$6.00	bet \$20		
6										
7	3		\$35	bet \$4	\$55	bet \$3	\$15	bet \$7		
8										
9	6		\$9	bet \$15	\$22	bet \$8	\$3	bet \$45		
10										
11										
12										
1)6	Sheet1	⊕					4			

\$113 for this investment.



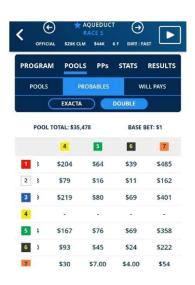
The 2 wins returning \$145.50 that's a profit of \$32.50

Race 5 to Race 6: 7,6,2 with 5,6 because the time off on a route race with maidens.

2 2												
4 4	LUCKY BROD	98	. 2	5		LUCKY BROD	99.5	. 2		5	5 LUCKY BROD	111
	2 FLYING WIT	97	1	2		FLYING WIT	99.3	0.2		2	2 FLYING WIT	110
3 3	RAISING SA	94.7	2.3			BECKENBAUE	99	0.3		1	1 MY BOY COL	103
	BECKENBAUE	93.5	1.2	.4		RAISING SA	95.2	3,8		4	4 RAISING SA	102
	BATTLE MAP	92.8	0.7			MY BOY COL	93.8	1.4		3	3 BECKENBAUE	100
	MY BOY COL	92.3	0.5			BATTLE MAP	91.8	- 2		7	7 BATTLE MAP	95
PP P#	Name	Class	Diff	PP	P#	Name	Spd3 Avg.	Lenth	PP	P#	Name	Spd2 Av
	6 MIDASWELLR	23	0	6		MIDASWELLR	76.3			5	5 LUCKY BROD	.77
	5 LUCKY BROD	22.1	0.9			FLYING WIT	74.3	2		6	6 MIDASWELLR	76
	2 FLYING WIT	15.6	6.5	5		LUCKY BROD	68	6.3		2	2 FLYING WIT	72
1 1	MY BOY COL	12.4	3.2	4	- 2	RAISING SA	64	- 4		4	4 RAISING SA	64
7 7	BATTLE MAP	8.3	4.1	7		BATTLE MAP	61	3	Î	7	7 BATTLE MAP	60
3 2	3 BECKENBAUE	7.6	0.7	3		BECKENBAUE	59.7	1.3		3	3 BECKENBAUE	55
4 4	RAISING SA	7.6	0	1	- 7	MY BOY COL	57.7	- 2	i	1	1 MY BOY COL	
CE ANALYSIS:						- International Control						
PP P#		Combine	Lgs	pp	P#	Name	Early	Lgs	PP	P#	Name	Late
6 6	6 MIDASWELLR	52.74	0	(5		LUCKY BROD	54.88	- 0		2	2 FLYING WIT	52.
2 2	FLYING WIT	52.52	1.5	6		MIDASWELLR	54.88		1 1	3	3 BECKENBAUE	52.
5 5	LUCKY BROD	52.45	0.5	C .		BATTLE MAP	54.67	1.4		6	6 MIDASWELLR	52.
4 4	RAISING SA	50.88	10.5	2		PLYING WIT	54.22	- 3		4	4 RAISING SA	52.
1 1	MY BOY COL	50.84	0.3	41	- 4	RAISING SA	54,16	0.4		5	5 LUCKY BROD	51.
7 7	BATTLE MAP	49,75	7,3	1		MY BOY COL	53,99	1.1		1	1 MY BOY COL	51
3 3	3 BECKENBAUE	48.85	6	3	- 33	BECKENBAUE	53.7	1.9		7	7 BATTLE MAP	50.
PP P#	Name	Avg.	Lgs	PP	2#	Name	Early Avg.	Lgs	PP	P#	Name	Late Av
6 6	6 MIDASWELLR	53,49	0	6	- 19	MIDASWELLR	53,81	- 0	İ	6	6 MIDASWELLR	52.
5 5	LUCKY BROD	53.31	1.2	5	- 3	LUCKY BROD	53.67	0.9		2	2 FLYING WIT	52.
2 2	FLYING WIT	53.12	1.3	2	- 0	FLYING WIT	53,37	1.2		5	5 LUCKY BROD	52
4 5	RAISING SA	53.11	0,1	4	- 1	RAISING SA	52,38	6.6		4	4 RAISING SA	51.
3 2	3 BECKENBAUE	52.77	2.3	1	-	MY BOY COL	52,25	0.9		3	3 BECKENBAUE	50.
7 7	BATTLE MAP	52.71	0.4	7	- 3	BATTLE MAP	52,21	0.3		1	1 MY BOY COL	50.
	MY BOY COL	52.68	0.2	3	-	BECKENBAUE	51.05	7.7		7	7 BATTLE MAP	50.

ed Rat.	PI	Name	M/L Odds	20002	Class	Power	Best2	Best3	Best4	Best5	Final Speed		
PP		Name	R/L Odds	Day L		.4 103.6				Best5		-	
		FLYING WITH ANG	2	20		.6 110.7	67			70		1	
		BECKENBAUER	20	134		.6 100.2				67			
		RAISING SAND	8	اوغ		.6 102.9				70			
		LUCKY BRODY	3,5	30		.1 111.7				78			
		6 MIDASWELLRUN	1.2	30		23 113.1	72			69			
$\overline{}$		BATTLE MAP	30	(119)		.3 95.4							
DD	Di	Name MIDASWELLR	Raw Data	Tenth	°PP	D#	Name MIDASWELLR	Adjust	Teng	DD .	P#	Name MIDASWELLR	Power
DD					DD				Teng	pp			
		5 LUCKY BROD	98	2			LUCKY BROD	99.5	2			LUCKY BROD	1
		2 FLYING WIT	97	1			FLYING WIT	99.3		2		FLYING WIT	1
		RAISING SA	94.7	2,3			BECKENBAUE	95		1		MY BOY COL	1
	3 3	BECKENBAUE	93.5	1.2		4 4	RAISING SA	95.2	3.8	4	- 4	RAISING SA	- 1
	7	BATTLE MAP	92.8	0.7		1 1	MY BOY COL	93.8	1.4	3	3	BECKENBAUE	- 1
	1 1	MY BOY COL	92.3	0.5		7 7	BATTLE MAP	91.8	2	73	7	BATTLE MAP	
	P	Name	Class	Diff	pp	2#	Name	Spd3 Avg.	Lenth	PP	P#	Name	Spd2 1
PP							MIDASWELLR	76.3	0			LUCKY BROD	
PP		6 MIDASWELLR	23	0		6 6	MIDASWELLK	7843		.5	- 5		
PP	5 5	5 LUCKY BROD	22.1	0.9		2 2	FLYING WIT	74.3		5	- 6	MIDASWELLR	
PP	5 5	5 LUCKY BROD 2 FLYING WIT	22.1 15.6	0.9 6.5		2 2	FLYING WIT LUCKY BROD	74.3	6.3	2	6 2	MIDASWELLR FLYING WIT	
PP	5 5 2 2 2 1 1	LUCKY BROD FLYING WIT MY BOY COL	22.1 15.6 12.4	0.9 6.5 3.2		2 2 5 5 4 4	FLYING WIT LUCKY BROD RAISING SA	74.3 68	6.3		6 2 4	MIDASWELLR FLYING WIT RAISING SA	
PP	5 5 2 2 2 1 1 7	5 LUCKY BROD 2 FLYING WIT 1 MY BOY COL 7 BATTLE MAP	22.1 15.6 12.4 8.3	0.9 6.5 3.2 4.1		2 2 5 5 4 4 7 7	FLYING WIT LUCKY BROD RAISING SA BATTLE MAP	74.3 68 64	6.3	2 4 7	6 2 4	MIDASWELLR FLYING WIT RAISING SA BATTLE MAP	
PP	5 5 2 2 1 1 7 7	5 LUCKY BROD 2 FLYING WIT 1 MY BOY COL 7 BATTLE MAP 3 BECKENBAUE	22.1 15.6 12.4 8.3 7.6	0.9 6.5 3.2 4.1 0.7		2 2 5 5 4 4 7 7 3 3	FLYING WIT LUCKY BROD RAISING SA BATTLE MAP BECKENBAUE	74.3 68 64 63 59.7	6.3 4 3 1.3	2	6 2 4 7 3	MIDASWELLR FLYING WIT RAISING SA BATTLE MAP BECKENBAUE	
	5 5 2 2 1 1 7 7 3 3 4 4	LUCKY BROD FLYING WIT MY BOY COL BATTLE MAP BECKENBAUE RAISING SA	22.1 15.6 12.4 8.3	0.9 6.5 3.2 4.1		2 2 5 5 4 4 7 7 3 3	FLYING WIT LUCKY BROD RAISING SA BATTLE MAP	74.3 68 64	6.3 4 3 1.3	2 4 7	6 2 4 7 3	MIDASWELLR FLYING WIT RAISING SA BATTLE MAP	
E ANAL	5 5 2 1 1 1 7 7 7 3 4 4 4 4 YSIS:	LUCKY BROD FLYING WIT 1 MY BOY COL BATTLE MAP 3 BECKENBAUE 4 RAISING SA	22.1 15.6 12.4 8.3 7.6 7.6	0,9 6.5 3.2 4.1 0,7 0	- DD	2 2 5 5 6 6 7 7 3 3 1 1	FLYING WIT LUCKY BROD RAISING SA BATTLE MAP BECKENBAUE MY BOY COL	74.3 68 64 61 59.1	6.3 4 3 1.3	2 4 7 3	6 2 4 7 3	MIDASWELLR FLYING WIT RAISING SA BATTLE MAP BECKENBAUE MY BOY COL	
	5 5 5 2 1 1 1 7 7 3 3 3 4 4 4 4 4 4 4 4 4 4 4 4 4 4 4	LUCKY BROD FINING WIT MY BOY COL RATTLE MAP BECKENBAUE RAISING SA	22.1 15.6 12.4 8.3 7.6 7.6	0.9 6.5 3.2 4.1 0.7 0	PP	2 2 5 5 5 4 6 7 7 7 3 3 3 1 1 1	FLYING WIT LUCKY BROD RAISING SA BATTLE MAP BECKENBAUE MY BOY COL Name	74.3 68 64 61 59.3 57.7	6.3 4 3 1.3 2	2 4 7 3 1	6 2 4 7 3 1 1 P#	MIDASWELLR FLYING WIT RAISING SA BATTLE MAP BECKENSAUE MY BOY COL Name	Lat
E ANAL'	5 1 2 1 1 7 3 3 4 4 4 4 YS IS :	S LUCKY BROD 2 FLYING WIT 1 MY BOY COL 7 BATTLE MAP 3 BECKENBAUE 4 RAISING SA Name 6 MIDASWELLR	22.1 15.6 12.4 8.3 7.6 7.6 Combine	0.9 6.5 3.2 4.1 0.7 0	(2 2 5 5 5 4 6 7 7 7 3 3 3 1 1 1 1 5 5 5 5	FLYING WIT LUCKY BROD RAISING SA BATTLE MAP BECKENBAUE MY BOY COL Name LUCKY BROD	74.3 68 66 61 59.3 57.7 Early 54.88	6.3 4 3 1.3 2	2 4 7 3	6 2 4 7 3 1	MIDASWELLR FLYING WIT RAISING SA BATTLE MAP BECKENBAUE MY BOY COL Name FLYING WIT	Lat
E ANAL'	5 1 2 1 1 7 3 4 4 4 4 4 4 4 4 4 4 4 4 4 4 4 4 4 4	S LUCKY BROD PEYING NIT I MY BOY COL BATTLE MAP 3 BECKENBAUE RAISING SA Name HOASWELLR FYYING MIT	22.1 15.6 12.4 8.3 7.6 7.6 Combine 52.74	0.9 6.5 3.2 4.1 0.7 0	(2 2 5 5 5 6 6 6 6 5 5 5 5 6 6 6 6 6 6 6	FLYING WIT LUCKY BROD RAISING SA BATTLE MAP BECKENBAUE MY BOY COL LUCKY BROD MIDASWELLR	74.3 68 64 63 59.3 57.7 Early 54.88	6.3 4 3 1.3 2 Lgs	2 4 7 3 1	6 2 2 4 4 7 3 3 1 1 2 # 2 2 3 3	MIDASWELLR FLYING WIT RAISING SA BATTLE MAP BECKENBAUE MY BOY COL Name FLYING WIT BECKENBAUE	Lat
E ANAL'	5 1 2 1 1 7 7 3 4 4 4 4 4 4 4 4 4 4 4 4 4 4 4 4 4	E LUCKY BROD FIYING WIT I MY BOY COL 7 BATTLE MAP 3 BECKENBAUE RAISING SA Name 6 MIDASWELLR FLYING WIT J LUCKY BROD	22.1 15.6 12.4 8.3 7.6 7.6 Combine 52.74 52.52	0.9 6.5 3.22 4.11 0.7 0 Lgs 0 1.5	(2 2 5 5 5 5 4 4 4 4 7 7 7 3 3 3 3 1 1 1 1 1 1 1 1 1 1 1 1 1	PLYING WIT LUCKY BROD RAISING SA BATTLE MAP BECKENBAUE MY BOY COL Name LUCKY BROD MIDASWELLR BATTLE MAP	74.3 66 64 61 59.3 57.7 Early 54.88 54.88	6.3 4 3 1.3 2 Lgs 0 0	2 4 4 7 7 3 3 1 1 PP . 2 3 3 6 6	6 2 2 4 7 7 3 3 1 1 P# 2 2 3 6 6	MIDASWELLR FLYING WIT RAISING SA BATTLE MAP BECKENBAUE MY BOY COL Name FLYING WIT BECKENBAUE MIDASWELLR	Lat
CE ANAL	5 1 2 1 7 3 3 4 4 4 4 4 4 4 4 4 4 4 4 4 4 4 4 4	LUCKY BROD FINING WIT WY BOY COL 7 BATTLE MAR BECKENHAUE RAISING SA **NOAMMELLR Z FINING WIT LUCKY BROD RAISING SA	22.1 15.6 12.4 8.3 7.6 7.6 Combine 52.74 52.52 52.45	0.9 6.5 3.2 4.1 0.7 0 1.5 0.5 1.5	(2 2 2 5 5 5 5 4 4 4 4 7 7 7 3 3 3 1 1 1 1 1 1 1 1 1 1 1 1 1 1	FLYING WIT LUCKY BROD RAISING SA BATTLE MAP BECKENBAUE MY BOY COL LUCKY BROD MIDASWELLR BATTLE MAP FLYING WIT	74.3 66 68 69 59.7 57.1 Early 54.8 54.8 54.6 54.6	6.3 4 3 1.3 2 Lgs 0 0 1.4	2 4 7 3 3 1 1 PP 2 2 3 3 6 6 4 4	6 2 4 4 7 3 3 1 1 P# 2 3 3 6 6 4 4	MIDASWELLR FLYING WIT RAISING SA BATTLE MAP BECKENBAUE MY BOY COL Name FLYING WIT BECKENBAUE MIDASWELLR RAISING SA	
E ANAL	5 1 2 1 1 7 3 3 4 4 4 4 4 4 4 4 4 4 4 4 4 4 4 4 4	E LUCKY BROD FIYING WIT I MY BOY COL 7 BATTLE MAP 3 BECKENBAUE RAISING SA Name 6 MIDASWELLR FLYING WIT J LUCKY BROD	22.1 15.6 12.4 8.3 7.6 7.6 Combine 52.74 52.52	0.9 6.5 3.22 4.11 0.7 0 Lgs 0 1.5	(2 2 2 5 5 5 5 4 4 4 4 4 4 4 4 4 4 4 4 4	PLYING WIT LUCKY BROD RAISING SA BATTLE MAP BECKENBAUE MY BOY COL Name LUCKY BROD MIDASWELLR BATTLE MAP	74.3 66 64 61 59.3 57.7 Early 54.88 54.88	6.3 4 3 1.3 2 Lgs 0 0 1.4 3 0.4	2 4 4 7 7 3 3 1 1 PP . 2 3 3 6 6	6 2 4 7 7 3 1 1 1 1 1 1 1 1 1 1 1 1 1 1 1 1 1	MIDASWELLR FLYING WIT RAISING SA BATTLE MAP BECKENBAUE MY BOY COL Name FLYING WIT BECKENBAUE MIDASWELLR	





4	D	Ε	F	G	Н	I	J	K	L	М
1										
2			Race 6		\longrightarrow	•				
3			5		6	i				
4	Race 5									
5	2		\$16	bet \$10	\$11.00	bet \$10				
6										
7	6		\$45	bet \$ 5	\$24	bet \$5				
8	\ / /									
9	7		\$7	bet \$30	\$4	bet \$30				
10	·									
11										

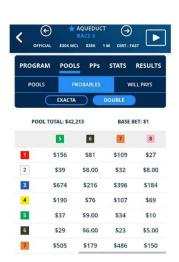
A \$90 investment



A return of \$113.00 a profit of \$23. This next double I saw that the 2 was being bet down on the double, a horse which I didn't use going into this race. So this double I went 5,6,2 with the 7,2,8. This is a sprint race and Early has been dominating!

PP	P#	Nane	Raw Data	Lenth	PP	2#	Name	Adjust	Leng	22	₽₩	Name	Power
- 8	8	SECRET RUL	110	0	- 1	- 3	REPO	116.5	0		8	8 SECRET RUL	135
1	1	REPO ROCKS	108	2	8	- 1	SECRET RUL	116	0.5		1	1 REPO ROCKS	135
. 5	5 5	PERUVIAN B	107	1	7		AMUNDSON	113.5	2.5		4	4 SOUTH SEA	134
- 7	7	AMUNDSON	106.5	0.5	5		PERUVIAN B	109.5	4		7	7 AMUNDSON	1 1
- 4	4	SOUTH SEA	106.5	0		12	FAST GETAN	107.5	- 2		6	6 PRINCE JAM	128
- 2	2	FAST GETAW	104.9	1.6	4		SOUTH SEA	107.5	0		3	3 SIBELIUS	126
		PRINCE JAM	104	0.9	6		PRINCE JAM	106			5	5 PERUVIAN B	124
- 2	3	SIBELIUS	98.3	5.7	3	- 3	SIBELIUS	105.3	0.7		2	2 FAST GETAW	124
PP	2#	Name	Class	Diff	PP	2#	Name	Spd3 Avg.	Lenth	PP	P#	Namo	Spd2 Av
		SIBELIUS	53.9	0	1		REPO ROCKS	93.3			4	4 SOUTH SEA	
		REPO ROCKS	52.4	1,5	8		SECRET RUL	92.3	1		6	6 PRINCE JAM	
		AMUNDSON	50.6	1.8	. 4		SOUTH SEA	91.7			1	1 REPO ROCKS	92
		SECRET RUL	44.9	5.7	6		PRINCE JAM	89.7			8	8 SECRET RUL	
		FAST GETAW	44.7	0.2	2		FAST GETAW	89.3			5	5 PERUVIAN B	
		PRINCE JAM	31.7	13			PERUVIAN B	88				2 FAST GETAW	
		PERUVIAN B	27.6	4.1	7		AMUNDSON	85.3				3 SIBELIUS	87
		SOUTH SEA	26.4	1.2	3	- 1	SIBELIUS	84	1.3		7	7 AMUNDSON	80
PP	P#	Name	Combine	2000	PP	P#	Name	Early	Las	PP	₽₩	Нате	Late
				Lgs	22	2/8			Lgs	PP	24		
		PERUVIAN B	57.41	0	- / /		AMUNDSON	58.77	0		5	5 PERUVIAN B	56.
		SIBELIUS	56.52 56.39	5,9	2 8		FAST GETAN	58.63			4	4 SOUTH SEA	-
		REPO ROCKS	56.05	2.3			SECRET RUL	58.07			8	8 SECRET RUL	55.
			56.05		-		SIBELIUS	58.07			1	1 REPO ROCKS	55.
		PRINCE JAN SOUTH SEA	55.41	2.7	.1			57,58			6	6 PRINCE JAM 7 AMUNDSON	55.
		AMUNDSON	54.07	8.9	4		PRINCE JAM	57,42			2	2 FAST GETAW	-337
		FAST GETAW	52.19	12.5	5		PERUVIAN B	57.06			2	3 SIBELIUS	54.
7		Nane	Avg.	Lqs	PP	Pě	Name	Early Avg.	Lgs	PP	P#	Name	Late Av
				ngs	PP .		SECRET RUL	57.14				5 PERUVIAN B	56.
PP	P#		EC 01				SIBELIUS	56,94				1 REPO ROCKS	55.
PP	P#	SECRET RUL	56.91	0.2	3								
PP	₽# 8	SECRET RUL FAST GETAM	56.81	0.7	3				0.2			p epoppe but	1 66
PP 8	9# 8 2 1	SECRET RUL FAST GETAW REPO ROCKS	56,81 56,52	1.9	3		REPO ROCKS	56.89	0.3		8	8 SECRET RUL	55.
PP 8	P# 8 2 1 1 3	SECRET RUL FAST GETAM REPO ROCKS SIBELIUS	56,81 56,52 56,36		3 1 5		REPO ROCKS PERUVIAN B	56.89 56.8	0.6		3	3 SIBELIUS	55.
PP 8 2 1 1 3 3 4	98 2 1 1 3 4	SECRET RUL FAST GETAM REPO ROCKS SIBELIUS SOUTH SEA	56.81 56.52 56.36 56.36	1.9 1.1	3 1 5 6		REPO ROCKS PERUVIAN B PRINCE JAM	56.89 56.8 56.53	0.6		8 3 4	3 SIBELIUS 4 SOUTH SEA	55. 55.
PP 8 2 1 1 3 3 4 5 5	P# 8 8 2 1 1 3 3 4 4 5 5	SECRET RUL FAST GETAM REPO ROCKS SIBELIUS	56,81 56,52 56,36	1.9	3 1 5 6		REPO ROCKS PERUVIAN B	56.89 56.8	0.6		8 3 4 6	3 SIBELIUS	55.







Total investment was \$109

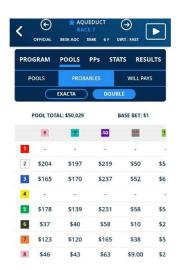


This double returned \$230.00 that's a profit of \$121.00. our Race 7 to race 8 double was 2,7,8 with the 9,8,11.....another sprint race.

CHASING CA HAPPY SOPH	36.4 22.5	4,1	2	2	BEAUTIFUL	7.7	2	10	10	HAPPY SOPH	79.5
	22.5										
		13.9			SECRET LOV	74.3	2.7	9		A BIT O'IR	78.1
IMPAZIBLE DONNA	37	0	4	4	WAILIN JOSIE	77		6		BIG Q	7.9
WAILIN JOSIE	33	0			IMPAZIBLE DONNA	74		4	4	WAILIN JOSIE	76
STEAL MY HEART	22.7	0	6	6	BIG Q	73		.7		IMPAZIBLE DONNA	7.6
BIG Q	19.2	0				73		12			72
	10			_							
Name	Combine	Lgs	PP	₽#	Name	Early	Lgs	PP	₽#	Name	Late
BYHUBBYHEL	59.36	0	9	- 9	A BIT O'IR	59.06	0	3	3	SECRET LOV	56.8
SECRET LOV	58,93	2.9	11		BETSY BLUE	58.97	0.6	11		BETSY BLUE	56.63
A BIT O'IR	58.27	4.4	8		CHASING CA	58.75	1.5	5	5	BYHUBBYHEL	56.25
CHASING CA	57.69	3.9	2	2	BEAUTIFUL	58.34	2 7	8	8	CHASING CA	56.07
	57.54	1	3			58.26	0.5				56.02
	57.02										55.44
HAPPY SOPH	56.82		5	5	BYHUBBYHEL	57.81			10	HAPPY SOPH	55.28
BETSY BLUE	56.7	0.8			HAPPY SOPH	57.58	1.5	9	9	A BIT O'IR	54.86
WAILIN JOSIE	0	0	.4	- 4	WAILIN JOSIE	0	Đ	.4			0
BIG Q	0	0			BIG O	0		6			- 10
IMPARIBLE DONNA	0	0					- 0	- 5			
STEAL MY HEART	0	0			STEAL MY HEART	(0)		12		STEAL MY HEART	0
Name	Avg.	Lgs	PP	2#	Name	Early Avg.	Lgs	PP	P#	Name	Late Avg.
BETSY BLUE	57.8	0	[3]		SECRET LOV	58.6	- 0	3		SECRET LOV	57.87
SECRET LOV	57,53	1.8	5	5	BYHUBBYHEL	58.58	0.1	5	5	BYHUBBYHEL	57.8
	57.41	0.8	8	. 8	CHASING CA	58.22	2.4		8	CHASING CA	56.88
BYHUBBYHEL	57.03		.9				1.1				56.78
MOSIENKO	57		11	11	BETSY BLUE	57.84				BETSY BLUE	56.67
A BIT O'IR	56.89	0.7		1	MOSIENKO	57.75	0.6	9	9	A BIT O'IR	56.54
BEAUTIFUL	56.61	1.9	2	2	BEAUTIFUL	57.4	2.3				56.23
HAPPY SOPH	56,33	1.9			HAPPY SOPH	57.1		10		HAPPY SOPH	56.05
WAILIN JOSIE	0.	0	4	4	WAILIN JOSIE	- 0		4	4	WAILIN JOSIE	0
BIG Q	0	0			BIG Q	0		6		BIG Q	0
IMPAZIBLE DONNA	0	0	17	7	IMPAZIBLE DONNA	.0	- 0	7	7	IMPAZIBLE DONNA	-0
STEAL MY HEART	0	0	12		STEAL MY HEART	0		12		STEAL MY HEART	(0
urace82-27Workouts			200	1000	STARRAL DA ORODA			(48)	-86	Prison as usuas	3
								Best 1 of All Workouts			
Nano	FPS	Lgs	PP	2#	Name	Fps	Lgs	PP	P#	Name	FPS
BIG O	56.58	0	6	- 6	BIG Q	57.05	- 0	6	6	BIG Q	57.77
CHASING CA	56.54	0.3	4	4	WAILIN JOS	56,72	2.2	8	8	CHASING CA	57,12
	STEAL BY HEARY LIFE OF THE CONTROL O	STRAM NY HEART 22.7 DEED 39.25 DEED 39.25	STRAM, NY MARKET 20,71 0 1575 0 0 1575 0 0 1575 0 0 1575 0 0 0 0 0 0 0 0 0	STRAM, NY MEANT 22.7 0 12 12 12 12 12 12 12	STRAM, NY MARKET 20.0 0 6 6 6 6 6 6 6 6	STRAL NY MIRANT 22.7 0 6 500 C	STRAIN WIRANT 22.7 0 6 6 10 10 0 73	STRAM, WHENDER 22.7 0 4 6 SIG Q 73 0 12 STRAM, WE REART 73 0 13 STRAM, WE REARD 73 0 12 STRAM, WE REARD 73 0 13 STRAM, WE REARD 73 0 14 STRAM, WE REARD 73 0 15 STRAM, WE REARD 73 0 15 STRAM, WE REARD 73 0 15 STRAM, WE REARD 73 0 STRAM, WE REARD 73 STRAM, WE REARD 73 STRAM, WE REARD 73 STRAM, WE REARD 74 STRAM, WE REARD 75 STRAM, WE	STRAIN WIRMARY 22.77 0 6 6 1510 Q 72 0 7 1515 Q STRANG WILMART 22.7 0 6 6 0 0 7 7 0 7 7 0 12 12 12 12 12 12 12	STRANG WILMARE 22.7	







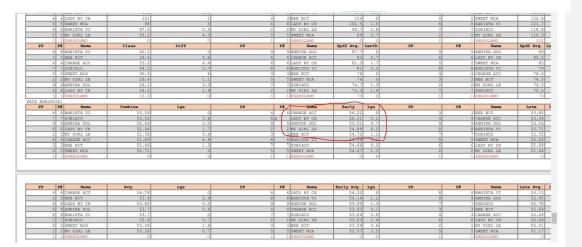




Total investment was \$82



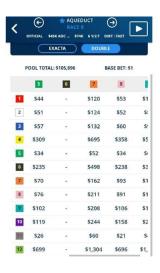
 $This investment \ returned \ \$385.00 \ a \ profit \ of \ \$303.00. \ the \ last \ Daily \ Double \ of \ the \ day. \ I \ went \ 11,8,9, \ with \ 4,9,2,8,1 \ went \ 11,8,9, \ with \ 11,8,9,1 \ went \ 11,8,9, \ with \ 11,8,9,1 \ went \ 11,8,9, \ with \ 11,8,9,1 \ went \ 11,8,9,1 \ w$

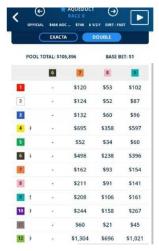


The 6 was scratched, but this was another route race of 8 furlongs (one mile)

I took the top three numbers in early but added the 1 and 8 because they had run within the last 29 days, a lot less. They were ready to go.









This was hit of the day!!! Returning \$1093.75 for a profit of \$947.75. On this day I began with \$100.00. I made a total of \$686 in investments and a returned of \$2257.35, that's a profit of \$1571.35.

Conclusion

With discipline and careful watching of trends, Daily Doubles are a fun way of investing your money and making a nice profit daily. Plus there are so many tracks to wager on a day. Team up with friends. Have them study one or two tracks each, pick and choose the best races to make these investments and watch the money flow to you. NEVER EVER invest more than you can afford to lose. That's why you study like its an investment in stocks.

Good luck to all of you, you are going to enjoy winning.